Engine output: **39.4 PS / 29.0 kW**

Machine weight: 4125 kg

For Earth, For Life







PERFORMANCE

Got a tough job? Get a KX042-4. It has the power and versatility to handle the toughest jobs with ease and efficiency, thanks to digging and lifting performance, AUX oil flow with proportional flow control, auto idling, auto-shift, float position and a wealth of other productivity enhancements, including ECO PLUS, Kubota's system that lowers fuel consumption to save you money.



Introducing ECO PLUS

Kubota's original ECO PLUS prioritises fuel economy, and supports the environment.

For tough digging applications, use Power Mode and experience a 3% productivity improvement over the prior model and use less fuel, up to 12% less.

Activate Eco Mode with the flick of a switch for up to 20% save from prior model.







Eco Mode Indicator

• Improved Productivity • Lower Fuel Consumption Compared to Prior Model





• Lower Fuel Consumption

Compared to Prior Model





AUX oil flow with proportional flow control

Thumb-operated switches provide quick and easy proportional flow control for AUX1 and AUX2.







Right control lever

Auto-shift

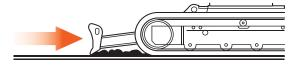
The auto-shift system enables automatic travel shift from high to low depending on traction effort and terrain. This gives smoother simultaneous operations when dozing and turning.

Auto idling system

Save fuel with Kubota's Auto Idle. When the control levers are in neutral for more than 4 seconds, the engine RPM automatically idles. Move any control lever and the engine RPM immediately returns. This innovative feature reduces noise and exhaust emissions while reducing operating costs.

Float position


You don't need to adjust the dozer height to make a clean ground surface—after backfilling, just travel backward along the covered ditch with the dozer in the float position. The float function is also standard on the straight blade making ground-finishing work fast and easy!



COMFORTABLE INTERIOR

The KX042-4 raises the standard in 4-tonne excavator comfort with a spacious cab that rivals 5-tonne excavators. The luxurious cab features a wider entrance, greater legroom and a deluxe seat.

Operability is greatly enhanced with more easy-to-use features than ever before.



1. Deluxe suspension seat

Designed and engineered to fit better and to keep you working longer comfortably, Kubota's high-back suspension seat reduces strain and minimises operator fatigue. It reclines to accommodate your individual posture, and offers weight compensation, firm and adjustable wrist support and retractable seat belt.

Air conditioning (OPT)

The overall air circulation in the cab has been improved, thanks to a stronger cooling/heating unit and the positioning of six vents around the operator to offer better all-round comfort.



2. New spacious cab / Wider entrance

Designed for greater comfort, the new large cab with a fully flat floor provides more legroom to minimise fatigue.


The KX042-4s larger cab provides a much wider door and more ample foot space, to make getting on and off the excavator a breeze.

Fully flat floor with foot rest

For added comfort, the cabin floor is completely flat for greater legroom and a more spacious feel.

3. Easy-open front slide window

Unlike many excavator windows, the front glass window of the KX042-4 opens with ease. Just flip the latches on the window sides and slide it up. A gas-assist mechanism makes this action almost effortless.



LCD panel

Repositioned to the front right of the operator, the KX042's LCD panel improves visibility and features a wide, easy-to-read display, effortless button operation, simpler settings, and clear, user-friendly indicators and alerts that provide a wealth of information about the status of the excavator's functions.



Interval information



Warning mode

- A. Hour meter
- B. Fuel level
- C. Coolant temperature
- D. Clock
- E. Engine RPM





SAFETY/MAINTENANCE

The KX042-4's ease of operation extends to maintenance, with a rear hood and right side panel that fully open, even simultaneously, to provide complete access to all serviceable areas of the engine and other components. Safety is also paramount, with a ROPS/OPG canopy and cabin, Engine Start and Safety Lever Lockout Systems, and tie-down points on the track frame and dozer.



Safety

Safety is designed into every detail of the KX042-4. An Engine Start Lockout System prevents the engine from starting when the safety levers are lowered. A Safety Lever Lockout System helps prevent unexpected excavator and attachment movement when entering or exiting the machine. It also makes the excavator more safe during transport and more secure when parked on an incline.

Rear tie-down hook (opt)

Tie down points are located in the appropriate places and at a convenient height on the counter weight to enhance security as well as prevent the upper frame from rotating unexpectedly during transportation.

ROPS/OPG (Top Guard, Level I) cabin

ROPS/OPG (Top Guard, Level I) cabin provide protection in the event of accidental rollovers and falling objects.

One-sided engine maintenance

Kubota makes it easier for you to keep the KX042-4 in tip-top condition. Primary engine components are located on one side for easy access, inspection and maintenance.

Two-piece hose design

The two-piece hose connections for the dozer cylinder simplify hose replacement and reduce downtime.

Kubota original Anti-theft System

Your KX042-4 is protected by Kubota's industry-leading Anti-theft System. Only programmed keys will enable the engine to start up. Attempting to start with an un-programmed key will activate the alarm. Its features include an alert to remind the operator to extract the key after operation, and an LED to alert potential thieves that the system is activated.





- A. DPF muffler
- B. Fuel filter
- C. Water separator
- D. Engine oil dipstick
- E. Reserve tank
- F. Alternator
- G. Starter motor



Standard Equipment

Engine/Fuel system

- KUBOTA original engine
- Double-element air cleaner
- · Battery isolator
- · Automatic fuel bleed system
- · Auto idling system
- Water separator with drain cock

Undercarriage

- 350 mm rubber track
- Short pitched rubber crawler
- 2-speed travel
- · Auto shift
- 4 x double -flange track rollers on each track
- 1 x upper track roller

Hydraulic system

- 1 x variable displacement pump
- 1-pump load sensing system
- · Pressure accumulator
- Hydraulic pressure checking ports
- · Straight travel circuit
- · Auxiliary hydraulic circuit piping to the arm's end
- 1st auxiliary circuit (AUX1) switch on right control lever for proportional control
- Adjustable maximum oil flow on AUX1 via digital panel

• Third line hydraulic return

Safety system

- Engine start safety system on the left console
- Hydraulic lock system
- Travel motor with disc brake
- · Swivel negative brake
- · Kubota original anti-theft system

Working equipment

- 1600mm arm
- 1 light on the boom
- Dozer blade with float function

Cabin

- ROPS (Roll-Over Protective structure, ISO3471)
- OPG (Operator Protective Guard, Top Guard level I, ISO 10262)
- · Cabin heater for defrosting and demisting
- · Weight-adjustable full suspension seat
- Retractable Seatbelt
- 2 working lights on the cabin
- 2 speakers and radio antenna
- Location for radio
- Hydraulic pilot control levers with adjustable wrist rests
- Travel levers with removable foot pedals
- Digital panel with diagnosis function
- Front window power-assisted with gas damper

- 12 V power source
- Emergency exit hammer

Others

- Tool storage space
- . Tie down points on track frame front

Optional Equipment

Undercarriage

• 350 mm steel track (+45kg)

Hydraulic system

 AUX2 switch on left control lever for proportional control, with adjustable maximum oil flow on AUX2 circuits via digital panel

Safety system

· Safety valve for boom, arm and dozer

Cabin

• Air conditioning

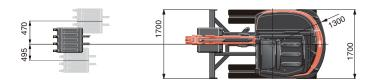
Others

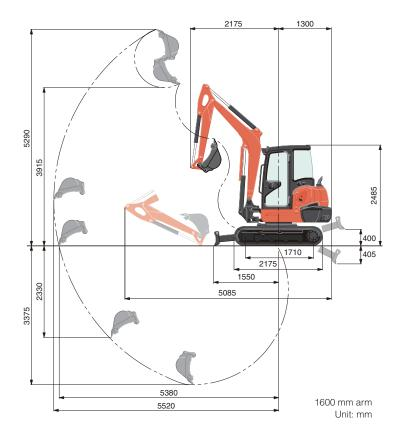
- Bio oil
- Special paint
- Beacon light
- · Tie down hook on counter weight

SPECIFICATIONS

			*With rubber shoe type			
Model			KX042-4			
Machine weight*1 kg					4125	
Operating weight ^{*2} kg					4200	
	Model				D1803-CR-TE4	
Engine	Туре				Water-cooled, diesel engine	
	Output ISO9249 NET			PS/rpm	39.4/2200	
				kW/rpm	29.0/2200	
	Numb	er of cy	linders		3	
	Bore x Stroke n				87 x 102.4	
	Displacement			CC	1826	
Dimensions	Overall width			mm	1700	
	Overall height			mm	2485	
	Overall length			mm	5085	
	Ground clearance mm				330	
	Dozer size (width × height) mm				1700 × 350	
	Rubber shoe width mm				350	
			t swivel ra ring (left/ri		1790/2070	
	Boon	n swing a	angle (left/	right) deg	70/55	
Hydraulic pumps	P1				variable displacement pump	
			Flow rate	ℓ /min	92.4	
			Hydraulic pressure MPa (kgf/cm²)		24.5 (250)	
	Auxiliary (AUX1) Max. Flow rate		Max. Flow rate ℓ/min		65	
			Max. Hydraulic pressure MPa (kgf/cm²)		20.6 (210)	
	Auxiliary (AUX2) Max. Flow rate		Max. Flow rate ℓ/min		37	
			Max. Hydraulic pressure MPa (kgf/cm²)		20.6 (210)	
	Max.	digging	force, arm	kN (kgf)	17.9 (1820)	
	Max.	digging 1	orce, buck	et kN (kgf)	30.4 (3100)	
	Hydra	aulic res	ervoir (tan	42/66		
Max. travelling Low km/h				2.8		
speed		High km/h		km/h	4.9	
Ground contact pressure kPa (kgf/cm²)					31.4 (0.320)	
Swivelling s			9.2			
Swivelling speed rpm Fuel tank capacity ℓ					64	


WORKING RANGE

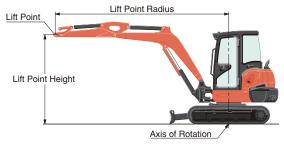




LIFTING CAPACITY

With Cabin, Rubber shoe kN (ton)							
Lift Point Height	Lifting point	radius (2.5m)	Lifting point radius (max.)				
	Over-front	Over-side	Over-front	Over-side			
	Blade Down	Over-side	Blade Down				
2.0m	10.5 (1.07)	10.5 (1.07)	-	-			
1.5m	13.3 (1.36)	11.9 (1.21)	_	_			
1.0m	15.8 (1.61)	11.4 (1.16)	7.5 (0.77)	4.5 (0.48)			
0.5m	17.3 (1.76)	11.1 (1.13)	_	_			
0m	17.8 (1.82)	10.9 (1.11)	_	_			





- * Working ranges are with Kubota standard bucket, without quick
- * Specifications are subject to change without notice for purpose of improvement.

KUBOTA EUROPE S.A.S.

19 à 25, rue Jules Vercruysse Zone Industrielle - B.P. 50088 201e industrielle - B.P. 50088 95101 Argenteuil Cedex France Téléphone : (33) 01 34 26 34 34 Télécopieur : (33) 01 34 26 34 99

¹¹ With 87 kg standard bucket, 1600mm arm, full tanks, rubber shoe.
12 With 75 kg operator, 1600mm arm, 87kg bucket, full tanks, rubber shoe.

[★] All images shown are for brochure purposes only. When operating the excavator, wear clothing and equipment in accordance to local legal and safety regulations.